



PIPE CONNECTIONS, REPAIR & FLOW CONTROL PRODUCTS FOR THE UTILITIES INDUSTRY





# Universal Pipe Fittings

The MegaFit range of universal pipe fittings represent the very latest in mechanical pipe coupling technology, with products designed to connect plain ended pipes of the same nominal bore, with same or different outside diameters. One coupling is able to connect steel, ductile iron, PVCu, cast iron and asbestos cement pipes, thereby reducing stocks.

#### Simplifies Stock-holding & Installation

MegaFit products are designed for use in repair situations where the exact outside diameter of the pipes are unknown. An OD tolerance range of up to 34mm is offered, which has the effect of reducing stockholding, down to one size per nominal diameter, also simplifies installation.

#### Simple, Reliable Seal

The MegaFit range design incorporates end rings which are designed to enclose the gasket. The unique 'slide easy' gasket provides maximum sealing pressure, even on scored, pitted and corroded pipe surfaces through its distinctive circumferential ribs offering a simple installation and guaranteed seal.

#### **Approved Quality**

The MegaFit product range includes couplings and flange adaptors, which are available from DN50 (2") to DN300 (12"). All models are designed and manufactured under quality management systems to BS EN ISO 9001 and have been tested by Viking Johnson's comprehensive in-house research facilities to the most exacting performance requirements of the UK Water Regulations Advisory Scheme (WRAS) and also conform to the American Water Works Association specification AWWA/ANSI C.219 for bolted couplings.



**Pipe Materials** 





















## MegaFit Couplings and Flange Adaptors



#### **Customer Benefits**

- ➤ The MegaFit range is suitable for water and gas applications. Following extensive tests, the products can be guaranteed for a working pressure of 16 bar for water applications (test pressure 24 bar) and 6 bar for gas (test pressure 9 bar).
- ➤ With up to 34mm tolerance on the pipe OD, each product fits a range of pipe diameters and materials. It reduces the need for expensive and time consuming trial holes, reduces stock holding and increases stock turn. In all MegaFit is adaptable and economic solution to most pipe connections.
- ➤ For the discerning customer, the MegaFit range offers an extended sealing face, greater than other wide tolerance models. M16 bolts on DN100 models and above ensure a complete robust solution.
- MegaFit couplings accommodate angular deflection between pipes of up to 8° for couplings and 4° for flange adaptors, allowing for ease of installation and for pipeline movement such as ground settlement. This angular deflection can be utilised to lay pipelines to long radius curves, without the need for special

fittings, saving both time and cost.

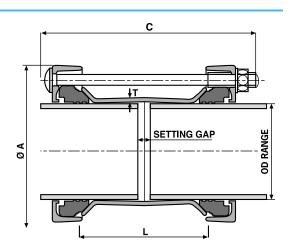
www.vikingjohnson.com Viking Johnson MegaFit

## **MegaFit** Couplings

### **Specifications**

Working Pressure = 16bar (water) 6bar (gas)

A = End Ring Diameter T = Sleeve Thickness



#### **Couplings**

DN	OD Range		Bolts	Α	С	Sleeve Length x Thickness	Settin	g Gap	Gasket	Weight
	Min (mm)	Max (mm)	NoDia x Length	(mm)	(mm)	L x T (mm)	Min (mm)	Max (mm)	Mould No.	(kg)
50	43.5	63.5	4-M12 x 235	151	242	144 x 5	18	60	6010	4.5
65	63.0	83.7	4-M12 x 235	171	242	144 x 5	18	60	6011	5.2
80	85.7	107.0	4-M12 x 260	192	267	170 x 5	18	100	6012	6.3
100	107.2	133.2	4-M16 x 290	231	300	180 x 5	18	110	6013	9.0
125	132.2	160.2	4-M16 x 290	265	300	180 x 5.5	18	110	6014	11.3
150	158.2	192.2	4-M16 x 340	308	350	213 x 5.5	18	130	6015	15.4
175	192.2	226.9	4-M16 x 340	344	350	215 x 7	18	130	6030	21.7
200	218.1	252.1	4-M16 x 340	369	350	220 x 8	18	135	6016	24.3
250	266.2	300.2	6-M16 x 420	417	430	300 x 8	18	215	6017	34.7
300	315.0	349.0	6-M16 x 420	466	430	300 x 8	18	215	6018	39.4

<b>Bolt Torques</b>						
	Nm					
M12	55 - 65					
M16	95 - 110					

#### Materials & Relevant Standards

#### Centre Sleeve/End Rings\*

SG ductile iron BS EN 1563:1997, EN GJS-450-10

#### Flange Adaptor Body\*

SG ductile iron BS EN 1563:1997, EN GJS-450-10

#### Bolts/Nuts/Washers

**Bolts -** Steel to BS EN ISO 898-2009 Property Class Grade 8.8 equivalent DIN 267 - Part 3:Class 8.8

Nuts - Steel to BS EN20898-2:1994 Property Class 8.0

Washers - BS 1449:Pt2:1983 grade 304 S15

#### Coatings

Flange adaptor body, centre sleeve, end rings are coated in Rilsan Nylon 11 to WIS 4-52-01 (Part 1)

As standard, all bolts and nuts are Sheraplex coated, which is a compound of zinc sheradising and low friction polymeric coating that meets WIS 4-52-03

#### Gasket

EPDM compound Grade 'E' to BS EN 681-1:1996 WRAS approved, or nitrile compound to DIN 3535-3

'E' temperature range: -40°C to  $+90^{\circ}$ C. Suitable for water, sewage, many strong and oxidising chemicals, food applications

Nitrile temperature range: -20°C to  $+100^\circ\text{C}.$  Suitable for natural gas, petroleum products, low aromatic fuels and compressed air

(Not suitable for fluctuating temperature, e.g. heating systems)

#### Approvals/Standards

All MegaFit products are designed and manufactured under quality management systems certified to BS EN ISO 9001, have been tested to the UK Water Regulations Advisory Scheme and conform to the American Water Works Association's standard AWWA/ANSI C.219 for bolted couplings

Every effort has been made to ensure that the information contained in this publication is accurate at the time of publishing. Crane Ltd assumes no responsibility or liability for typographical errors or omissions or for any misinterpretation of the information within the publication and reserves the right to change without notice.

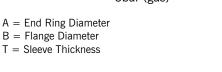
<sup>\*</sup> Materials of construction at the discretion of Viking Johnson. Viking Johnson reserves the right to modify the details in this publication as products and specifications are updated and improved.

## MegaDaptor Flange Adaptors

## **Specifications**

Flange adaptors designed to join pipes of various materials and outside diameters to flanges of the same nominal size\*.

Working Pressure = 16bar (water) 6bar (gas)



## 

Type 2

#### **Flange Adaptor**

DN		OD Range (mm) Flange Drilling		Flange Thickness	Bolts NoDia x Length	A (mm)	B (mm)	C (mm)	Sleeve Length x Thickness	Setting Gap (mm)		Type	Gasket Mould	Weight (kg)	
	Min	Max	<u> </u>	Dillillig	(mm)	NoDia x Length	(11111)	(11117)	(11111)	(L) x (T)	Min	Max	·	No.	>
50	43.5	63.5	50	PN10/PN16	17.0	4-M12 x 125	151	167	131	80 x 6	25	35	1	6010	4.4
65	63.0	83.7	65	PN10/PN16	17.0	4-M12 x 125	171	185	132	80 x 6	25	35	1	6011	5.1
80	85.7	107.0	80	PN10/PN16	17.0	4-M12 x 145	192	200	154	100 x 6	30	60	1	6012	5.8
100	107.2	133.2	100	PN10/PN16	18.0	4-M16 x 180	231	234	191	130 x 6	57	85	2	6013	8.6
125	132.2	160.2	125	PN10/PN16	18.0	4-M16 x 160	265	268	171	111 x 6	28	65	1	6014	9.8
150	158.2	192.2	150	PN10/PN16	18.0	4-M16 x 210	303	317	220	150 x 6	70	100	2	6015	14.17
175*	192.2	226.9	200	PN10/PN16	18.0	4-M16 x 190	344	344	201	132 x 7	25	80	1	6030	17.2
200	218.1	252.1	200	PN10/PN16	18.0	4-M16 x 230	369	374	241	180 x 7	75	130	2	6016	20.4
250	266.2	300.2	250	PN10/PN16	20.0	6-M16 x 270	417	424	281	212 x 7	80	160	2	6017	27.5
300	315.0	349.0	300	PN10/PN16	21.5	6-M16 x 270	466	472	281	211 x 8	80	160	2	6018	34.3

Type 1

<b>Bolt Torques</b>						
	Nm					
M12	55 - 65					
M16	95 - 110					

#### Materials & Relevant Standards

#### Centre Sleeve/End Rings\*

SG ductile iron BS EN 1563:1997, EN GJS-450-10

#### Flange Adaptor Body\*

SG ductile iron BS EN 1563:1997, EN GJS-450-10

#### Bolts/Nuts/Washers

**Bolts** - Steel to BS EN ISO 898-2009 Property Class Grade 8.8 equivalent DIN 267 - Part 3:Class 8.8

Nuts - Steel to BS EN20898-2:1994 Property Class 8.0

Washers - BS 1449:Pt2:1983 grade 304 S15

#### Coating

Flange adaptor body, centre sleeve, end rings are coated in Rilsan Nylon 11 to WIS 4-52-01 (Part 1)

As standard, all bolts and nuts are Sheraplex coated, which is a compound of zinc sheradising and low friction polymeric coating that meets WIS 4-52-03

#### Gasket

EPDM compound Grade 'E' to BS EN 681-1:1996 WRAS approved, or nitrile compound to DIN 3535-3

 $\rm ^tE'$  temperature range: -40°C to +90°C. Suitable for water, sewage, many strong and oxidising chemicals, food applications

Nitrile temperature range: -20°C to +100°C. Suitable for natural gas, petroleum products, low aromatic fuels and compressed air (Not suitable for fluctuating temperature, e.g. heating systems)

#### Approvals/Standards

All MegaFit products are designed and manufactured under quality management systems certified to BS EN ISO 9001, have been tested to the UK Water Regulations Advisory Scheme and conform to the American Water Works Association's standard AWWA/ANSI C.219 for bolted couplings

Every effort has been made to ensure that the information contained in this publication is accurate at the time of publishing. Crane Ltd assumes no responsibility or liability for typographical errors or omissions or for any misinterpretation of the information within the publication and reserves the right to change without notice.

www.vikingjohnson.com Viking Johnson MegaFit


<sup>\*</sup>DN175 MegaDaptor supplied with DN200 flange.

<sup>\*</sup> Materials of construction at the discretion of Viking Johnson. Viking Johnson reserves the right to modify the details in this publication as products and specifications are updated and improved.

# **Germany - Bielefeld**

# Replacement of Old Cast Iron Service Pipe

MegaFit Flange Adaptors - DN300







To visit our Video Library go to: http://www.youtube.com/user/CraneBSU



46-48 WILBURY WAY HITCHIN, HERTFORDSHIRE SG4 0UD. UNITED KINGDOM

TELEPHONE: +44 (0)1462 443322 FAX: +44 (0)1462 443311 EMAIL: info@vikingjohnson.com

www.vikingjohnson.com











ISO 9001 • FM 00311



Visit www.flowoffluids.com to order your copy of the New Technical Paper 410.

- Designed and manufactured under quality management systems in accordance with BS EN ISO 9001.
- Environmental Management System accredited to ISO 14001.
- For full terms and conditions, please visit our website.

Every effort has been made to ensure that the information contained in this publication is accurate at the time of publishing. Crane Ltd assumes no responsibility

CRANE

or liability for typographical errors or omissions or for any misinterpretation of the information within the publication and reserves the right to change without notice.