







PIONEERS IN PIPE SOLUTIONS



# AquaFast Couplings & Flange Adaptors 63mm to 315mm

Overview



# Designed & Engineered to Simplify Polyethylene & PVC Pipe Connections

#### **Effortless Installation**

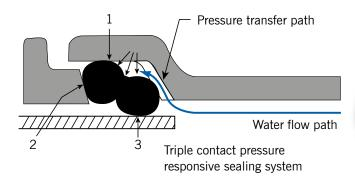
AquaFast's unique pressure sealing system offers a simple and reliable solution for connecting Polyethylene & PVC pipe. With a visual indicator confirming correct fitment and no special skills or tools required, installing AquaFast is effortless and quicker than other systems. In addition, an enhanced gripping mechanism ensures fittings slide easily into position during installation and provide full end load restraint in service negating the need for thrust blocks to prevent pipe pull out.



#### **On-the-spot Repairs**

From start to finish, AquaFast offers benefits to the installer. Supplied fully assembled and with an improved design that delays gripper engagement, AquaFast slides effortlessly over coiled and oval

pipe making it easy for installers to correctly position the product in narrow trench conditions. Needing no specialist equipment, simply a "rag and a spanner", AquaFast can be installed in all-weather conditions and this, coupled with a design that does not need a support liner, means the product is ideal for on-the-spot connections in both new lay and repair / maintenance work.



Note: All water contact materials approved for use with potable water by WRAS.

#### Simple Jointing

Using only a standard spanner to tighten fewer bolts (only two per fitting up to 125mm) until the visual indicator confirms correct fitment AquaFast provides operatives with simple means of joining Polyethylene pipes. The metal-to-metal positive stop indicating mobilisation of the gripper and gasket sealing mechanisms removes the need for a torque wrench and prevents over tightening of the bolts while ensuring optimum assembly to every time.

#### **Transitional Connections**

AquaFast couplings & flange adaptors are available from 63mm to 315mm OD. Designed to work on both Polyethylene pipe in both PE80 and PE100 material SDR 11, 17/17.6 without a support liner, they can also be used to connect metric PVC pipe, so AquaFast is ideal for PE/PVC transitional connections.



Refer to Datasheet for exact specification

# AquaFast Couplings & Flange Adaptors 63mm to 315mm

# **Product Design Benefits**

#### Simple to Install

- Captive, non-rotating bolts across whole range requiring a single spanner to install.
- Increased bore dimensions and inclusion of resistors to prevent early engagement of gripper ensures AquaFast slides easily over pipe.

#### Positive Stop

 Correct installation confirmed through visual indication with metal to metal contact between three components (end ring, intermediate ring and sleeve / flange adaptor body).

#### Flexible Flange Drilling

As standard the flange adaptors are multi drilled to accommodate BS EN 1092-1 PN10 & 16.

#### Efficient Gasket Sealing Technology

- Double 'O' ring gasket provides localised high pressure contact points generating efficient seal on pipe surface.
- EPDM (water quality approved) gaskets.

#### Corrosion Protection

- Metal components are coated with Rilsan Nylon 11, which is WRAS approved for use with potable water, and offers long term corrosion protection impact abrasion resistance.
- The nuts & bolts are Sheraplex coated to WIS 4-52-03, which does not gall when re-used and provides long term corrosion protection.

### **Unique Progressive Sealing** and Gripping Mechanism

- Patented gasket and gripper design delivers low pressure / load to outside of pipe at initial bolt up eliminating the need for support liner.
- Water transfer path uses internal pressure to increase gasket compression at contact points.
- As system pressure increases the initial gripper engagement with the pipe is enhanced through progressive gripping.

#### **Customer Benefits**

- > Ideal for pumped sewage line as no support liner is required meaning a clear unrestricted bore. Additionally, Rilsan abrasion resistance coating accommodates any solids any solids in sewage.
- ➤ 50 years design life expectancy is assured ➤ through "Accelerated Aging Testing" that simulates lifecycle of the product and Rilsan Nylon coating to metal works for corrosion protections as well as Sheraplex coated bolts to WIS 4-52-03.
- > Rough on site handling accommodated by Rilsan coating.

- Simple onsite installation as the product comes pre-assembled hence easily slides over the round pipe. The resistor ensures gripper remains fully contained in housing until bolt up is complete.
- Reduced number of bolts ensures the product can be always orientated to facilitate easy access for bolt up.
- Minimal damage to pipe as progressive gripping system only penetrates sufficiently to mobilise and load forces from internal pressure and other loads in PE Pipe.

- > All water contact materials approved for use with potable water (WRAS).
- Fully restrained fitting, designed to meet the performance requirements of WIS4-24-01 Type 2 and ISO17885.



Viking Johnson AquaFast

Overview

# Designed for simplified & dependable trench installation every time.

#### Simple to Install

AquaFast Large Diameter is quick and easy to install providing an alternative solution to electrofusion and butt fusion for all weather and trench conditions. It is a simple fit and forget installation designed with the minimum number of bolts and without the need for an internal liner or expensive trench equipment.

#### Quality

Patents are pending on this innovative product designed and manufactured under quality systems to BS EN ISO 9001 and the requirements of UK & European Water Regulations.

#### **Reduced Stock Holding**

And now just 10 sizes will cover a range of multiple SDR's offering a significant reduction in traditional stockholding and allowing distributors and water utilities opportunity to have stock to cover all eventualities with off-the-shelf availability.

#### Innovative Design ideal for Oval Pipes



Viking Johnson has built in a high tolerance for AquaFast to fit with oval pipes and negating the need to utilise expensive and time consuming re-rounding tools.

#### **Fully Corrosion Protected**

WRAS approved black Rilsan Nylon 11 coating provides excellent corrosion and damage resistance to impact, abrasion, weathering and chemicals.

#### **Resists Pull-out**

Improved gripping mechanism offers end load restraint, resisting pipe pull out, allowing the coupling and flange adaptor to be suitable for use in climatic regions where temperatures range from -20°C up to 60°C. AquaFast has been designed to meet the performance requirements of BS EN 12842, WIS 4-24-01 Type 2 and ISO 17855 (supersedes ISO 14236.2)



Refer to Datasheet for exact specification

# AquaFast Large Diameter Couplings & Flange Adaptors 355mm to 450mm

# **Product Design Benefits**



#### **Customer Benefits**

- Coupling can be used for repair no internal restriction ideal for Sewage applications.
- Suitable for connecting pipes in wet/submerged conditions and above ground applications.
- ➤ No requirement for a support liner, torque wrench or any other specialist equipment on site.
- Easy to centralise on the pipe.
- ➤ Reduced stockholding One product can connect one nominal pipe size with common SDRs (11, 17/17.6 and 21).

- 50 years design life expectancy.
- Reusability No spares required for multiple installations.
- Saves time and effort as Contractor only has to identify PE pipe nominal size to select correct fitting.
- > Fittings comes fully assembled.
- > Minimal number of bolts to tighten.

50 YEARS TOURS TO THE TOURS TOU

11403\_14\_02\_2024\_ISSUE 8\_GB

www.vikingjohnson.com Viking Johnson AquaFast





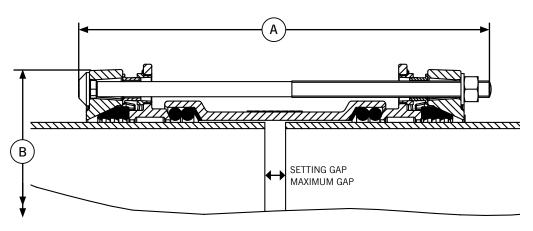
vw.vikingjohnson.com Viking Johnson AquaFast

# **AquaFast** Couplings 63mm to 315mm

Datasheet

1/2

# Coupling



# **AquaFast Couplings**

Pipe	Bolt Size	Dimensio	ns (mm)	Setting Gap	Max Gap	Weight (kg)	
OD	NoDia x Length	A max	B dia	(mm)	(mm)		
63	2-M12 x 250	257	144	20	30	4.2	
75	2-M12 x 250	257	156	20	30	4.7	
90	2-M12 x 250	257	171	20	30	5.3	
110	2-M12 x 250	257	192	20	30	6.4	
125	2-M12 x 250	257	207	20	30	7.1	
140	4-M12 x 250	257	221	20	30	8.4	
160	4-M12 x 250	257	241	20	30	9.2	
180	4-M12 x 375	382	272	30	50	18.0	
200	4-M12 x 375	382	292	30	50	20.4	
225	4-M16 x 385	395	328	30	50	24.8	
250	6-M16 x 385	395	352	30	50	31.5	
280	6-M16 x 385	395	382	30	50	33.6	
315	6-M16 x 385	395	417	30	50	38.7	

Every effort has been made to ensure that the information contained in this publication is accurate at the time of publishing. Crane Ltd assumes no responsibility or liability for typographical errors or omissions or for any misinterpretation of the information within the publication and reserves the right to change without notice.

# AquaFast Couplings 63mm to 315mm

#### **Datasheet**

2/2

#### **Technical Information**

#### Working Pressure Rating

Water 16 bar

Gas not approved

#### Vacuum Pressure

Capable of accommodating a vacuum pressure of -0.7 bar

#### Site Test Pressure

1.5 times working pressure for short duration (2 hours)

#### Pipe Material / Support Liner

When used on the following pipe materials AquaFast does not need a support liner:-

- ➤ MDPE (PE80) and HPPE (PE100) in SDR ratings 11 & 17
- > PVC pipe (metric dimensions)
  - > PVC-0 (16 bar rated pipe)
  - > PVC-U (10 bar rated pipe)

#### Angularity (in accordance with BS EN 12842)

Couplings 1.5°

#### **Bolt Torque**

Torque Wrench; Tighten using spanner of sufficient length to ensure enough leverage is applied to cause resistors to collapse evenly until fitting the metal to metal positive stop is achieved.

#### Specialist Equipment

None required, only a rag to clean pipe and a spanner or wrench. The length of the Spanner or Torque Wrench used to tighten the bolts must be sufficiently long to ensure enough leverage is applied to cause resistors to collapse evenly until fitting the metal to metal positive stop is achieved.

#### **Temperature Rating of Product**

EPDM -20°C to +40°C

AquaFast is not suitable for use on heating systems with fluctuating temperatures.

#### End Load Due to Internal Pressure

AquaFast Fully restrained fitting, designed to meet the performance requirements of WIS4-24-01 Type 2 and ISO17885.

#### **Approvals**

The following water contact materials used in AquaFast are approved for use with potable water:-

Rilsan Nylon 11:

> WRAS, DVGW, W270, ACS & KIWA

**EPDM Gaskets:** 

WRAS

In addition to the above, AquaFast as a finished product has KIWA certification verifying that the above products comply with the requirements of the Water Supply (Water Fittings) Regulations for England and Wales 1999, the Water Byelaws 2000, Scotland and the Water Regulations Northern Ireland.

#### **Materials & Relevant Standards**

#### Centre Sleeve, End Rings

Ductile iron to BS EN 1563 Symbol EN-GJS-450-10

#### **Gripper Ring**

Ductile iron to BS EN 1563 Symbol EN-GJS-450-10

#### Intermediate Ring

Ductile iron to BS EN 1563 Symbol EN-GJS-450-10

#### Gasket (EPDM)

BS EN 681-1 Type WA/BS 6920 hardness to 70 IRHD

#### Resisters

Free cutting Mild Steel (Grade Y15) Zn<sup>3</sup> Zinc coated

#### **Bolts**

BS EN ISO 898-1 Property class 8.8

Option - Stainless Steel BS EN ISO3506-1 Grade A2 Property Class 70

(Stainless steel available as special order)

#### Nuts

Steel to BS EN20898-2 Property Class 8

Option - Stainless Steel BS EN ISO3506-2 Grade A4 Property Class 80

(Stainless steel available as special order)

#### Washers

BS 1449:Part 2 Grade 304S15

#### Coatings

Centre Sleeve, End Ring & intermediate ring:

➤ Rilsan Nylon 11

#### Gripper:

Cataphoretic coating

Bolts & Nuts:

➤ Sheraplex to WIS 4-52-03

Every effort has been made to ensure that the information contained in this publication is accurate at the time of publishing. Crane Ltd assumes no responsibility or liability for typographical errors or omissions or for any misinterpretation of the information within the publication and reserves the right to change without notice.

DR11403\_14\_02\_2024\_ISSUE 8\_GB

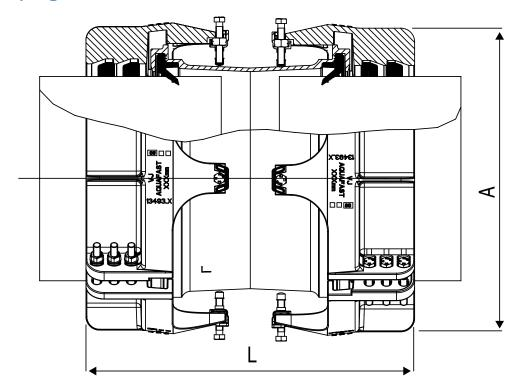
www.vikingjohnson.com Viking Johnson AquaFast

# AquaFast Large Diameter Couplings 355mm to 450mm

Datasheet

1/2

# Coupling



# **AquaFast Couplings**

Nominal Size	Working		Insertion Depth	Setting gap	Outer			
	Pressure (water) bar	Bolts size No dia x length	(mm)	(based on nominal	Clamp band ou	Length	Weight (kg)	
		no dia x longtii	Nom	insertion depth)	Installed	Uninstalled	(L)	(Ng/
355	16	24-M16 x 120	241	210	540	571	692	213.3
400	16	24-M16 x 120	247	210	585	618	704	231.3
450	16	24-M16 x 120	255	210	635	670	720	253.3

Every effort has been made to ensure that the information contained in this publication is accurate at the time of publishing. Crane Ltd assumes no responsibility or liability for typographical errors or omissions or for any misinterpretation of the information within the publication and reserves the right to change without notice.

# Couplings & Flange Adaptors

# AquaFast Large Diameter Couplings 355mm to 450mm

#### **Datasheet**

2/2

#### **Technical Information**

#### Working Pressure Rating

Water 16 bar

Gas not approved

#### Vacuum Pressure

Capable of accommodating a vacuum pressure of -0.7 bar

#### Site Test Pressure

1.5 times working pressure for short duration (2 hours)

#### Pipe Material / Support Liner

When used on the following pipe materials AquaFast does not need a support liner:-

- ➤ MDPE (PE80) in SDR ratings 11 & 17/17.6
- ➤ HPPE (PE100) in SDR ratings 11, 17/17.6 & 21

#### Angularity (in accordance with BS EN 12842)

Couplings 1.0°

#### **Bolt Torque**

Torque Wrench; Tighten using spanner of sufficient length to ensure enough leverage is applied to cause resistors to collapse evenly until fitting the metal to metal positive stop is achieved.

#### Specialist Equipment

None required, only a rag to clean pipe and a spanner or wrench. The length of the Spanner or Torque Wrench used to tighten the bolts must be sufficiently long to ensure enough leverage is applied to cause resistors to collapse evenly until fitting the metal to metal positive stop is achieved.

#### **Temperature Rating of Product**

EPDM -20°C to +60°C

AquaFast is not suitable for use on heating systems with fluctuating temperatures.

#### End Load Due to Internal Pressure

AquaFast Fully restrained fitting, and has been designed to meet the performance requirements of BS EN 12842, WIS 4-24-01 Type 2 and ISO 17855 (supersedes ISO 14236.2).

#### **Approvals**

The following water contact materials used in AquaFast are approved for use with potable water:-

Rilsan Nylon 11:

WRAS, DVGW, W270, ACS & KIWA

**EPDM Gaskets:** 

> WRAS

In addition to the above, AquaFast as a finished product has KIWA certification verifying that the above products comply with the requirements of the Water Supply (Water Fittings) Regulations for England and Wales 1999, the Water Byelaws 2000, Scotland and the Water Regulations Northern Ireland.

#### Materials & Relevant Standards

#### Centre Sleeve, Clamp Bands & Gripper Rings

Ductile iron to BS EN 1563 Symbol EN-GJS-450-10

#### Gasket

EPDM Grade 'E' to BS EN 681-1:1996 Type WA WRAS listed

#### Coatings

Body, Sleeve, Intermediate Ring & End Ring

Rilsan Nylon 11 to WIS 4-52-01 Part 1

Nuts and Bolts:

Sheraplex coated to WIS 4-52-03

Gripper:

Cataphoretic coating

#### **Bolts**

Standard - Stainless Steel BS EN ISO3506-1 Grade A2-70

#### Nuts

Standard - Stainless Steel BS EN ISO3506-2 Grade A4-80

#### Washers

Stainless Steel to BS1449: Part 2:1983 Grade 304S15

Every effort has been made to ensure that the information contained in this publication is accurate at the time of publishing. Crane Ltd assumes no responsibility or liability for typographical errors or omissions or for any misinterpretation of the information within the publication and reserves the right to change without notice.

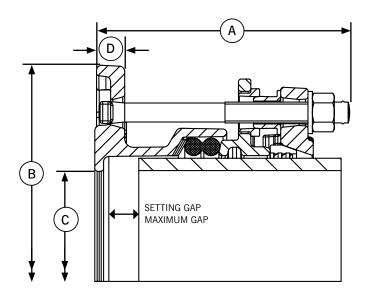
DR11403\_14\_02\_2024\_ISSUE 8\_GB

# AquaFast Flange Adaptors 63mm to 315mm

Datasheet

1/2

# Flange Adaptor



# **AquaFast Flange Adaptors**

Pipe OD	Flange Drillings	Tee Bolt Size NoDia x Length	Dimensi	ons (mm)	Bore C (mm)	Flange Thickness D	Setting Gap (mm)	Max Gap (mm)	Weight (kg)
			A max B dia		(11111)	(mm)	(11111)	(11111)	
63	50/65 PN10,16	2-M12 x 135	144	185	50	17	20	25	4.4
75	65/80 PN10,16	2-M12 x 135	144	200	65	17	20	25	4.8
90	65/80 PN10,16	2-M12 x 135	144	200	80	17	20	25	5.0
110	100 PN10,16	2-M12 x 135	144	229	100	17	20	25	6.1
125	100/125 PN10,16	2-M12 x 135	144	250	100	17	20	25	7.2
140	125 PN10,16	4-M12 x 135	144	250	125	17	20	25	7.4
160	150 PN10,16	4-M12 x 135	144	285	150	17	20	25	8.5
180	150 PN10,16	4-M12 x 190	199	285	150	17	25	35	12.4
200	200 PN10,16	4-M12 x 190	200	343	190	18	25	35	15.4
225	200 PN10,16	4-M16 x 195	205	343	190	18	25	35	16.9
250	250 PN10,16	6-M16 x 195	207	406	240	20	25	35	22.5
280	250 PN10,16	6-M16 x 195	207	406	270	20	25	35	22.1
315	300 PN10,16	6-M16 x 195	208	483	300	21.5	25	35	28.2

All flanges drilled to BS EN 1092-1 (formerly BS 4504) /BS EN ISO 7005 PN10 and PN16  $\,$ 

# AquaFast Flange Adaptors 63mm to 315mm

#### **Datasheet**

2/2

#### **Technical Information**

#### Working Pressure Rating

Water 16 bar

Gas not approved

#### Vacuum Pressure

Capable of accommodating a vacuum pressure of -0.7 bar

#### Site Test Pressure

1.5 times working pressure for short duration (2 hours)

#### Pipe Material / Support Liner

When used on the following pipe materials AquaFast does not need a support liner:-

- ➤ MDPE (PE80) and HPPE (PE100) in SDR ratings 11 & 17
- PVC pipe (metric dimensions)
  - > PVC-0 (16 bar rated pipe)
  - > PVC-U (10 bar rated pipe)

#### Flange Drilling

All flange drilled to BS EN 1092-1 (formerly BS 4504) /BS EN ISO 7005 PN10 and PN16

#### Angularity (in accordance with BS EN 12842)

Flange Adaptors 1.5°

#### **Bolt Torque**

Torque Wrench; Tighten using spanner of sufficient length to ensure enough leverage is applied to cause resistors to collapse evenly until fitting the metal to metal positive stop is achieved.

#### Specialist Equipment

None required, only a rag to clean pipe and a spanner or wrench. The length of the Spanner or Torque Wrench used to tighten the bolts must be sufficiently long to ensure enough leverage is applied to cause resistors to collapse evenly until fitting the metal to metal positive stop is achieved.

#### Temperature Rating of Product

EPDM -20°C to +40°C

AquaFast is not suitable for use on heating systems with fluctuating temperatures.

#### End Load Due to Internal Pressure

AquaFast Fully restrained fitting, designed to meet the performance requirements of WIS4-24-01 Type 2 and ISO17885.

#### Approvals

The following water contact materials used in AquaFast are approved for use with potable water:-

Rilsan Nylon 11:

> WRAS, DVGW, W270, ACS & KIWA

**EPDM Gaskets:** 

➤ WRAS

In addition to the above, AquaFast as a finished product has KIWA certification verifying that the above products comply with the requirements of the Water Supply (Water Fittings) Regulations for England and Wales 1999, the Water Byelaws 2000, Scotland and the Water Regulations Northern Ireland.

#### Materials & Relevant Standards

#### Centre Sleeve, End Ring & Flange Adaptor Body

Ductile iron to BS EN 1563 Symbol EN-GJS-450-10

#### **Gripper Ring**

Ductile iron to BS EN 1563 Symbol EN-GJS-450-10

#### Intermediate Ring

Ductile iron to BS EN 1563 Symbol EN-GJS-450-10

#### Gasket (EPDM)

BS EN 681-1 Type WA/BS 6920 hardness to 70 IRHD

#### Resisters

Free cutting Mild Steel (Grade Y15) Zn3 Zinc coated

#### Bolts

BS EN ISO 898-1 Property class 8.8

Option - Stainless Steel BS EN ISO3506-1 Grade A2 Property Class 70

(Stainless steel available as special order)

#### Nuts

Steel to BS EN20898-2 Property Class 8

Option - Stainless Steel BS EN ISO3506-2 Grade A4 Property Class 80

(Stainless steel available as special order)

#### Washers

BS 1449:Part 2 Grade 304S15

#### Coatings

Centre Sleeve, End Ring, Flange Adaptor body & intermediate ring:

> Rilsan Nylon 11

#### Gripper:

Cataphoretic coating

Bolts & Nuts:

Sheraplex to WIS 4-52-03

Every effort has been made to ensure that the information contained in this publication is accurate at the time of publishing. Crane Ltd assumes no responsibility or liability for typographical errors or omissions or for any misinterpretation of the information within the publication and reserves the right to change without notice.

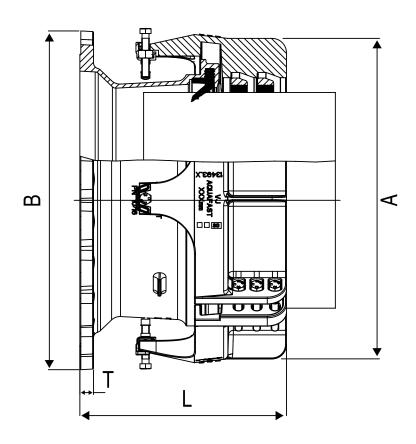
R11403\_14\_02\_2024\_ISSUE 8\_GB

# AquaFast Large Diameter Flange Adaptors 355mm to 450mm

Datasheet

1/2

# Flange Adaptor



## **AquaFast Flange Adaptors**

Nominal Flange Size Drilling		Working Pressure (water)	Bolts size No dia x length	Insertion Depth (mm)				Outer Dimensions (mm)					
	_						Setting gap (based on nominal	Clamp Band Outer Diameter (A)		Length	Flange Outer Diameter (B)	Flange Thickness (T)	Weight (kg)
	bar	NO UIA X IGIIGUI	Min	Nom	Max	insertion depth)	Installed	Uninstalled	(L)				
355	300 PN10,16	16	12-M16 x 120	284	304	324	197	540	571	501	455	22.5	122.2
355	350 PN10,16	16	12-M16 x 120	284	304	324	117	540	571	421	520	23.5	120.0
400	350 PN10,16	16	12-M16 x 120	289	309	329	183	585	618	492	520	23.5	134.4
400	400 PN10,16	16	12-M16 x 120	290	310	330	117	585	618	427	580	25	132.0
450	400 PN10,16	16	12-M16 x 120	298	318	338	109	635	670	427	580	25	142.9
450	450 PN10,16	16	12-M16 x 120	298	318	338	117	635	670	435	640	27	147.2
450	500 PN10,16	16	12-M16 x 120	298	318	338	117	635	670	435	715	28.5	155.4

Every effort has been made to ensure that the information contained in this publication is accurate at the time of publishing. Crane Ltd assumes no responsibility or liability for typographical errors or omissions or for any misinterpretation of the information within the publication and reserves the right to change without notice.

# AquaFast Large Diameter Flange Adaptors 355mm to 450mm

#### **Datasheet**

2/2

#### **Technical Information**

#### Working Pressure Rating

Water 16 bar

Gas not approved

#### Vacuum Pressure

Capable of accommodating a vacuum pressure of -0.7 bar

#### Site Test Pressure

1.5 times working pressure for short duration (2 hours)

#### Pipe Material / Support Liner

When used on the following pipe materials AquaFast does not need a support liner:-

- ➤ MDPE (PE80) in SDR ratings 11 & 17/17.6
- ➤ HPPE (PE100) in SDR ratings 11, 17/17.6 & 21

#### Angularity (in accordance with BS EN 12842)

Flange Adaptors 1.0°

#### **Bolt Torque**

Torque Wrench; Tighten using spanner of sufficient length to ensure enough leverage is applied to cause resistors to collapse evenly until fitting the metal to metal positive stop is achieved.

#### Specialist Equipment

None required, only a rag to clean pipe and a spanner or wrench. The length of the Spanner or Torque Wrench used to tighten the bolts must be sufficiently long to ensure enough leverage is applied to cause resistors to collapse evenly until fitting the metal to metal positive stop is achieved.

#### **Temperature Rating of Product**

EPDM -20°C to +60°C

AquaFast is not suitable for use on heating systems with fluctuating temperatures.

#### End Load Due to Internal Pressure

AquaFast Fully restrained fitting, and has been designed to meet the performance requirements of BS EN 12842, WIS 4-24-01 Type 2 and ISO 17855 (supersedes ISO 14236.2).

#### **Approvals**

The following water contact materials used in AquaFast are approved for use with potable water:-

Rilsan Nylon 11:

WRAS, DVGW, W270, ACS & KIWA

**EPDM Gaskets:** 

> WRAS

In addition to the above, AquaFast as a finished product has KIWA certification verifying that the above products comply with the requirements of the Water Supply (Water Fittings) Regulations for England and Wales 1999, the Water Byelaws 2000, Scotland and the Water Regulations Northern Ireland.

#### Materials & Relevant Standards

# Flange Adaptor Body, Centre Sleeve, Clamp Bands & Gripper Ring

Ductile iron to BS EN 1563 Symbol EN-GJS-450-10

#### Gasket

EPDM Grade 'E' to BS EN 681-1:1996 Type WA WRAS listed

#### Coatings

Body, Sleeve, Intermediate Ring & End Ring

➤ Rilsan Nylon 11 to WIS 4-52-01 Part 1

Nuts and Bolts:

➤ Sheraplex coated to WIS 4-52-03

Gripper:

Cataphoretic coating

#### **Bolts**

Standard - Stainless Steel BS EN ISO3506-1 Grade A2-70

#### Nuts

Standard - Stainless Steel BS EN ISO3506-2 Grade A4-80

#### Washers


Stainless Steel to BS1449: Part 2:1983 Grade 304S15

Every effort has been made to ensure that the information contained in this publication is accurate at the time of publishing. Crane Ltd assumes no responsibility or liability for typographical errors or omissions or for any misinterpretation of the information within the publication and reserves the right to change without notice.

DR11403\_14\_02\_2024\_ISSUE 8\_GB



Crane BS&U are solely the provider of products and have no direct influence on, or take any responsibility for any working practices employed or depicted in the images enclosed to install such products





46-48 WILBURY WAY HITCHIN, HERTFORDSHIRE SG4 OUD. UNITED KINGDOM

TELEPHONE: +44 (0)1462 443322 FAX: +44 (0)1462 443311 EMAIL: info@vikingjohnson.com

www.vikingjohnson.com

DUBAI SALES OFFICE CRANE BS&U BUILDING 4, OFFICE 901 THE GALLERIES PO BOX 17415 DOWNTOWN JEBEL ALI DUBAI. UAE

TELEPHONE: +971 4816 5800



FM 00311 EMS 553775





To visit our Video Library go to: www.youtube.com/user/CraneBSU

- Designed and manufactured under quality management systems in accordance with BS EN ISO 9001.
- Environmental Management System accredited to ISO 14001.
- For full terms and conditions, please visit our website.

Every effort has been made to ensure that the information contained in this publication is accurate at the time of publishing. Crane Ltd assumes no responsibility or liability for typographical errors or omissions or for any misinterpretation of the information within the publication and reserves the right to change without notice.

# PIONEERS IN PIPE SOLUTIONS

